# RUSSELL & TAYLOR OPERATIONS & SUPPLY CHAIN MANAGEMENT









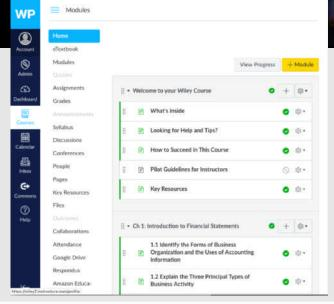


# RUSSELL & TAYLOR OPERATIONS & SUPPLY CHAIN MANAGEMENT



#### **WileyPLUS**

WileyPLUS gives you the freedom of mobility and provides a clear path to your course material and assignments, helping you stay engaged and on track.



When course materials are presented in an organized way, you are more likely to stay focused, develop mastery, and participate in class. WileyPLUS provides you a clear path through the course material.

Starting with Wiley's quality curated content and adaptive practice questions, you can quickly access material most relevant to your course and understand topics that are most challenging to you. This easy-to-use, intuitive interface saves you time, helps you stay on track, and keeps you motivated throughout your course.



#### Customized Content

Your course has been customized with videos, documents, pages, and relevant links to keep you motivated.



#### Linear Design and Organization

Course modules organized by learning objective include eTextbook content, videos, animations, interactives, and practice questions.



#### Interactive eTextbook

You can easily search content, highlight and take notes, access instructor's notes and highlights, and read offline.



#### Calendar

The course calendar syncs with other features—like assignments and syllabus—so any updates from your instructor will immediately appear.



#### Adaptive Practice Questions

Quickly identify areas that are most challenging for you and then focus on material most relevant to your needs.



#### **Student App**

You can view due dates, submit assignments, read material, and communicate with your instructor all from your phone.

Wileyplus.com/nextgen



## Operations and Supply Chain Management

**Tenth Edition** 

## Operations and Supply Chain Management

**Tenth Edition** 

#### **ROBERTA S. RUSSELL**

Professor

Virginia Polytechnic Institute and State University

#### **BERNARD W. TAYLOR III**

R. B. Pamplin Professor

Virginia Polytechnic Institute and State University

## For the students who study operations and supply chain management and the faculty who lead them.

To my mother, Jean V. Taylor, and in memory of my father, Bernard W. Taylor Jr., with love and appreciation.

VICE PRESIDENT & DIRECTOR
ASSOCIATE EDITOR
ASSOCIATE INSTRUCTIONAL DESIGNER
MARKETING MANAGER
SENIOR CONTENT MANAGER
SENIOR PRODUCTION EDITOR
EDITORIAL ASSISTANT

SENIOR DESIGNER COVER PHOTO Michael McDonald Alden Farrar Lindsey Myers Jenny Geiler Dorothy Sinclair Valerie Vargas Cecilia Morales Wendy Lai

Cover Images: Brais Seara/Getty Images, nicolas\_/ Getty Images, panpote/Getty Images, anucha sirivisansuwan/Getty Images, gilaxia/Getty Images

Microsoft screenshots are @ Microsoft Corporation. All rights reserved. Used with permission from Microsoft Corporation.

This book was typeset in 9.5/12 STIX Two Text at Lumina Datamatics and printed and bound by Quad/Graphics-Versailles. The cover was printed by Quad/Graphics-Versailles.

Founded in 1807, John Wiley & Sons, Inc. has been a valued source of knowledge and understanding for more than 200 years, helping people around the world meet their needs and fulfill their aspirations. Our company is built on a foundation of principles that include responsibility to the communities we serve and where we live and work. In 2008, we launched a Corporate Citizenship Initiative, a global effort to address the environmental, social, economic, and ethical challenges we face in our business. Among the issues we are addressing are carbon impact, paper specifications and procurement, ethical conduct within our business and among our vendors, and community and charitable support. For more information, please visit our website: www.wiley.com/go/citizenship.

Copyright © 2019, 2017, 2014, 2011, 2008, 2005 John Wiley & Sons, Inc. All rights reserved.

No part of this publication may be reproduced, stored in a retrieval system or transmitted in any form or by any means, electronic, mechanical, photocopying, recording, scanning or otherwise, except as permitted under Sections 107 or 108 of the 1976 United States Copyright Act, without either the prior written permission of the Publisher, or authorization through payment of the appropriate per-copy fee to the Copyright Clearance Center, Inc. 222 Rosewood Drive, Danvers, MA 01923, website www.copyright.com. Requests to the Publisher for permission should be addressed to the Permissions Department, John Wiley & Sons, Inc., 111 River Street, Hoboken, NJ 07030-5774, (201)748-6011, fax (201)748-6008, website http://www.wiley.com/go/permissions.

Evaluation copies are provided to qualified academics and professionals for review purposes only, for use in their courses during the next academic year. These copies are licensed and may not be sold or transferred to a third party. Upon completion of the review period, please return the evaluation copy to Wiley. Return instructions and a free of charge return shipping label are available at www. wiley.com/go/returnlabel. Outside of the United States, please contact your local representative.

ISBN 13: 978-1-119-57764-5

The inside back cover will contain printing identification and country of origin if omitted from this page. In addition, if the ISBN on the back cover differs from the ISBN on this page, the one on the back cover is correct.

Printed in the United States of America.

## About the Authors



BERNARD W. TAYLOR III is the Pamplin Professor of Management Science and former Head of the Department of Business Information Technology in the Pamplin College of Business at Virginia Polytechnic Institute and State University. He received a Ph.D. and an M.B.A. from the University of Georgia and a B.I.E. from the Georgia Institute of Technology. He is the author of the book Introduction to Management Science (13th ed.) and co-author of Management Science (4th ed.), both published by Pearson. Dr. Taylor has published over 80 articles in such journals as Operations Research, Management Science, Decision Sciences, IIE Transactions, Journal of the Operational Research Society, Computers and Operations Research, Omega, and the International Journal of Production Research, among others. His paper in Decision Sciences (with P. Y. Huang and L. P. Rees) on the Japanese kanban production system received the Stanley T. Hardy Award for its contribution to the field of production and operations management. He has served as President of the Decision Sciences Institute (DSI) as well as Program Chair, Council Member, Vice President, Treasurer, and as the Editor of Decision Line, the newsletter of DSI. He is a Fellow of DSI and a recipient of their Distinguished Service Award. He is a former President, Vice-President, and Program Chair of the Southeast Decision Sciences Institute and a recipient of their Distinguished Service Award. He teaches management science and production and operations management courses at both the undergraduate and graduate level. He has received the University Certificate of Teaching Excellence on four occasions, the Pamplin College of Business Certificate of Teaching Excellence Award, and the Pamplin College of Business Ph.D. Teaching Excellence Award at Virginia Tech.

ROBERTA S. RUSSELL is Department Head and a Professor of Business Information Technology in the Pamplin College of Business at Virginia Polytechnic Institute and State University. She received a Ph.D and a B.S. from Virginia Polytechnic Institute and State University and an M.B.A. from Old Dominion University. Dr. Russell's primary research and teaching interests are in the areas of operations and supply chain management, with special emphasis on humanitarian and healthcare operations. She has published in Journal of Operations Management, Decision Sciences, IIE Transactions, International Journal of Production Research, IEEE Transactions, Annals of Operations Research, and many others. She is also co-author of the text Service Management and Operations. In 2016, she received the Gyrna Award from the American Society of Quality (ASQ) for research that has made "the largest single contribution to the extension of understanding and knowledge in the philosophy, principles, or methods of quality management." Dr. Russell is a member of DSI, ASQ, POMS, and IIE. She is past President of the APICS Foundation, past Co-Chair of the Supply Chain Academic Talent Initiative (SCTAI), a Certified Fellow in Production and Inventory Management (CFPIM), and a Certified Supply Chain Management Professional (CSCP). She is past Vice President of POMS, past President of the Southwest Virginia Chapter of APICS, and has held numerous offices in Southeast DSI. Her consulting experience with IBM, AT&T, Dupont, Courtaulds, Xaloy, Newport News Shipbuilding, and others brings a practical perspective into the classroom. She has received the Pamplin College of Business Certificate of Teaching Excellence on two occasions, the University Certificate of Teaching Excellence, the Excellence in Diversity Award, and the MBA Association's Outstanding Professor Award. Dr. Russell teaches both undergraduate and graduate students in the classroom and online. She is frequently called upon to give workshops on teaching with technology and has incorporated her experiences into the ancillary material that accompanies this text.

## Preface

#### Changes in the Tenth Edition

This new tenth edition is organized around the important and prevalent topic of operations as the creation of value along the supply chain. We describe how every chapter topic fits within a supply chain framework in a company or organization in an increasingly global operating environment. Two chapters deal directly with supply chain management: Chapter 10, Supply Chain Management Strategy and Design, and Chapter 11, Global Supply Chain Procurement and Distribution. However, every chapter includes material relating the chapter topics to supply chain management in a global operating environment. In addition, Chapter 5, Service Design, reflects the expanding presence and importance of the service sector in operations management. We have also added new material throughout the book on the increasingly important OM topics of sustainability, corporate social responsibility, global trade policies, securing the supply chain, and risk and resilience. To help us show how the OM topics in this new edition fit together within a supply chain framework, we open each chapter with a specific example about one product group, athletic shoes. Athletic shoes are ideal to use as an example to introduce the various operations and supply chain management topics in this text because they are popular products that are familiar to our readers, their supply chain is global, and their production process includes technological and design innovations, as well as labor-intensive manufacturing.

In addition to opening each chapter with an athletic shoes example, this new edition also includes over 85 "Along the Supply Chain" boxes, over 50% of which are new, that describe real-world business applications of OM topics at companies around the world. Many of these boxes focus on the increasingly important topics of social responsibility and global supply chains. The boxes conclude with critical-thinking questions that can be used for assignments and in-class or online discussion. Chapter 1, Introduction to Operations and Supply Chain Management, focuses on examples of excellence in operations management, current issues in operations and supply chain management, and the strategic design of operations and supply chain management. Chapter 2, Quality Management, emphasizes the necessity and use of quality management systems throughout the supply chain and includes a section on ISO and its most recent updates, including sustainability as part of a company's quality management system. Chapter 3, Statistical Process Control, introduces statistical process control as essential to ensuring quality along the supply chain.

Chapter 4 has sections on Design for the Environment and Collaborative Product Design Systems. Chapter 5, Service Design, incorporates new statistics on the service economy, the blending of products and services, and service innovations. A streamlined waiting line analysis section is also included in

the chapter. Chapter 6, Processes and Technology, emphasizes process analysis skills and includes revised material on the Internet of Things, 3D printing, blockchain and other new technologies. Chapter 7, Capacity and Facilities Design, incorporates strategies for capacity management, facility selection and design, green facilities, and examples of various service layouts.

Chapter 8, Human Resources, has an increased emphasis on sustainability in the workplace, especially among global suppliers of U.S. companies, as well as increased attention to employee cultural and diversity issues. Chapter 9, Project Management, has an increased focus on cultural and diversity issues in the management of global projects, several "Along the Supply Chain" boxes related to sustainability projects, plus sections on project risk and how to manage it. Chapter 10, Supply Chain Management Strategy and Design, has a section on risk and resilience in global supply chains, increased attention to global sustainability issues, and an updated section on SCOR. This chapter also includes two new sections on blockchain and the Internet of Things and how these recent innovations impact supply chain management. Chapter 11, Global Supply Chain Procurement and Distribution, addresses spend analysis, global logistics, and additional issues in sustainability. Chapter 12, Forecasting, includes a section on the increasingly important IT topic of data mining. Chapter 13, Inventory Management, emphasizes its important role in controlling costs along a global supply chain.

Chapter 14 emphasizes the need for effective Sales and Operations Planning and includes a section on Revenue Management. Chapter 15, Resource Planning, updates resource planning with discussions of cloud computing, in-memory computing, algorithmic decision making, and advanced analytics. Chapter 16 expands Lean Systems to lean services, including lean supply chain and lean and the environment. Chapter 17, Scheduling, incorporates employee scheduling, artificial intelligence, and theory of constraints, along with traditional scheduling methods.

In addition to this new topical coverage, this edition also includes exhibits in every chapter reflecting the latest versions of *Excel, OM Tools*, and *Microsoft Project. Excel, OM Tools*, or *MS Project* files of every exhibit in the text are available to instructors and students on the text website. For instructors, a printable *Solutions Manual* in Word is supplemented with *Excel* or *Microsoft Project* files for virtually every problem and case in the text. A digital *Instructors Resource Manual* outlines each chapter and provides additional examples to be used in class, along with teaching tips, video suggestions, questions for class discussions, and experiential exercises. Additional online material includes Virtual Tours, Internet Exercises, *YouTube* videos, Practice Quizzes, and Weblinks to companies and topics discussed in each chapter.

#### **Major Text Themes**

## Operations Strategy: Creating Value Along the Supply Chain

A company's plan for being competitive is its strategy. The success of a strategic plan is largely determined by how well a company coordinates all of its internal processes, including operations, with its suppliers and customers to produce products and services that provide value. Throughout this book, we try to show how the functions and processes described in each chapter fit into a company's strategic design for the creation of value. In each chapter, we emphasize the need for considering the overall strategic implications of operating decisions.

One way in which companies can gain a competitive edge is by deploying the basic functions of operations management in a more effective manner than their rivals, for example, building a better supply chain. Therefore, we give literally dozens of examples that explain how companies deploy specific operations functions along their supply chain to provide value and make them successful. Throughout the book, "Along the Supply Chain" boxes describe how successful companies have gained a competitive edge through operations.

#### Focusing on Athletic Shoes

Every edition of this text has focused on one product group as a continuing story for the introduction to each chapter topic. These introductory product themes for previous editions have included rice, coffee, chocolate, denim jeans (and thus textiles and apparel), and electronics (smartphones). They all have a global supply chain in common. For this tenth edition, we focus on athletic shoes and the industry that supports it. Athletic shoes is an interesting, diverse industry that includes innovative designs, contract manufacturing, and low-tech manual labor operations, as well as next-generation robotics and a global supply chain. The athletic shoes industry is very competitive, fast moving, and challenging—the type of energy and environment that college students enjoy.

#### **Global Operations**

Companies and organizations today must increasingly compete in a global marketplace. The establishment of new trade agreements between countries and the dissolution of old ones, innovations in information technology, and improvements in transport and shipping are just a few of the factors that have enabled companies to develop global supply chains. The opening of the global marketplace has only served to introduce more competitors and make competition tougher, thus making strategic supply chain design even more important for achieving success. In this edition, we introduce this global aspect of operations into every chapter. In each chapter, we include examples that touch on the impact of global operations

relative to the topic under discussion, and we discuss how globalization affects supply chain management.

#### Sustainability

Environmental concerns are changing every aspect of operations and supply chain management from product and service design, to supplier sourcing, to manufacture and delivery. In virtually every chapter of this text, we have expanded our discussion of the impact of "sustainability" (i.e., meeting present needs without sacrificing future resources) and give examples of "green practices." For example, in Chapter 4 on product design, we discuss the design for environment lifecycle, eco-labeling, recycling and reuse, and sustainable operations. In Chapter 6 on processes, we discuss green manufacturing; and in Chapter 7 on facilities, we discuss LEED-certified green buildings. In Chapter 8, we discuss how companies achieve a sustainable workplace when they have suppliers around the world. Chapter 9 (as well as most other chapters) includes several new "Along the Supply Chain" boxes describing sustainability projects. In Chapter 10 on supply chain management, we discuss sustainable sourcing in a global environment; and in Chapter 16 on lean systems, we discuss lean and the environment.

#### Services and Manufacturing

We have attempted to strike a balance between manufacturing and service operations in this book. Traditionally, operations and supply chain management were thought of almost exclusively in a manufacturing context. However, in the United States and other industrialized nations, there has been a dramatic shift toward service industries. Thus, managing service operations is an important area of study. In many cases, operations and supply chain management processes and techniques are indistinguishable between service and manufacturing. However, in many other instances, service operations present unique situations and problems that require focused attention and unique solutions. We have tried to reflect the uniqueness of service operations by providing focused discussions on service operations throughout the text. For example, in Chapter 2 on quality management, we specifically address the importance of quality management in service companies; in Chapter 5 on Service Design, we emphasize the differences in design considerations between manufacturing and services; and in Chapter 14, we discuss aggregate planning in services. One type of service examined in virtually every chapter in the book is healthcare.

#### **Qualitative and Quantitative Processes**

We have attempted to strike a balance between the qualitative (or managerial) aspects of operations management and the quantitative aspects. In the contemporary world of operations

management, the quantitative and technological aspects are probably more important than ever. The ability to manage

people and resources effectively, to motivate, organize, control, evaluate, and adapt to change, have become critical to competing in today's global markets. Thus, throughout this book, we seek to explain and clearly demonstrate how the successful operations manager manages, and how to use quantitative techniques and technology when they are applicable. However, we attempt to present these quantitative topics in a way that's not overly complex or mathematically intimidating. Above all, we want to show how the quantitative topics fit in with, and complement, the qualitative aspects of operations management. We want you to be able to see both "the forest and the trees."

#### Teaching and Learning

#### **Support Features**

This text is accompanied by many features and supplements both in the text and online for students and instructors. *Operations and Supply Chain Management*, 10th Edition, is supported by a comprehensive learning package that assists the instructor in creating a motivating and enthusiastic environment.

#### Pedagogy in the Textbook

Chapter Introductions A key feature of each new edition is the use of a specific product industry to introduce the topics in each chapter; for this edition this product is athletic shoes. These introductions focusing on a single product enable us to provide a continuous "story" throughout the book that tie all of the chapter topics together. As examples, in Chapter 2 (Quality Management), the chapter introduction titled "Quality and Value in Athletic Shoes," discusses the importance of quality for companies like Nike and Adidas in gaining a competitive edge; the Chapter 9 (Project Management) introduction discusses "Innovative Sustainable Projects in the Athletic Shoe Industry;" while the Chapter 10 (Supply Chain Management Strategy and Design) introduction discusses "Athletic Shoe Supply Chain Strategy at Nike."

"Along the Supply Chain" Boxes These boxes are located in every chapter in the text. They describe the application of operations in a real-world company, organization, or agency related to specific topics in each chapter. They emphasize how companies effectively compete with operations management in the global marketplace. The descriptions of operations at actual companies in these boxes help the student understand how specific OM techniques and concepts are used by companies; this also makes the topics and concepts easier to understand. In addition, we have added discussion questions to these boxes to help students and teachers "connect" the example to the chapter topics. A significant number of these boxes provide real-world examples of sustainability, global supply chains, and innovations like the Internet of Things.

**OM Dialogue Boxes** These boxes include dialogues with recent college business school graduates who are working in operations management in the real world. They describe how they apply various OM topics in the text in their own jobs and the value of their own OM training in college. This provides students with a perspective on the benefit of studying operations management now and its future benefit.

**Examples** The primary means of teaching the various quantitative topics in this text is through examples. These examples are liberally distributed throughout the text to demonstrate how problems are solved in a clear, straightforward approach to make them easier to understand.

**Solved Problems** At the end of each chapter, just prior to the homework questions and problems, there is a section with solved examples to serve as a guide for working the homework problems. These examples are solved in a detailed, step-by-step manner.

**Summary of Key Formulas** These summaries at the end of each chapter and supplement include all of the key quantitative formulas introduced in the chapter in one location for easy reference.

**Summary of Key Terms** Located at the end of each chapter, these summaries provide a list of key terms introduced in that chapter and their definitions in one convenient location for quick and easy reference.

#### Homework Problems, Questions, and Cases

Our text contains a large number of end-of-chapter exercises for student assignments. There are over 650 homework problems and 56 more advanced case problems. There are also 500 discussion questions including new questions. Answers to selected odd-numbered homework problems are included in the back of the book. As we mention in the following "Online Resources for Instructors" section, Excel spreadsheet solution files are available to the instructor for the majority of the end-of-chapter problems and cases.

#### Online Resources for Instructors

https://www.wiley.com/en-us/Operations+and+Supply+Chain+Management%2C+10th+Edition-p-9781119577645

**Instructor's Manual** The Instructor's Manual, updated by the authors, features chapter outlines, teaching notes, experiential exercises, alternate examples to those provided in the text, pause and reflect questions for classroom discussion, and suggested online videos to use in class or assign for homework.

**Test Bank** Fully revised from the previous edition, this test bank consists of true/false, multiple-choice, short answer, and essay questions. All questions have been carefully

accuracy-checked to ensure the highest quality of materials for our customers. The questions are also available electronically on the textbook support site. The Computerized Test Bank, for use on a PC running Windows, is from a test-generating program that allows instructors to modify and add questions in order to customize their exams.

**PowerPoint Presentation Slides** The PowerPoint presentation slides include outlines for every chapter, exhibits from the text, and additional examples, providing instructors with a number of learning opportunities for students. The PowerPoint slides can be accessed in WileyPLUS under Instructor Resources, and on the instructor's portion of the 10th edition website. Lecture notes accompany each slide.

**Solutions Manual** The Solutions Manual, updated by the authors, features detailed answers to end-of-chapter questions, homework problems, and case problems.

Excel Homework Solutions and Excel Exhibit Files This new edition includes almost 700 homework problems and 56 case problems. Excel solution files for the instructor are provided in the course for the majority of these problems. In addition, Microsoft Project solution files are provided for most of the homework problems in Chapter 9 (Project Management). Excel worksheets for class handouts or homework assignments are provided for QFD, process flow charts, MRP matrices, and others. Excel exhibit files for every example in the text solved with Excel are provided as templates for solving similar problems for both student and instructor and are available on the text website.

**Web Quizzes** These online quizzes vary in level of difficulty and are designed to help your students evaluate their individual progress through a chapter. Web quizzes are available on the student portion of the website. Here, students

will have the ability to test themselves with 15–20 questions per chapter that include true-false and multiple choice questions.

**OM Tools** OM Tools is an Excel add-in designed to accompany the Russell/Taylor, *Operations and Supply Chain Management*, 10th edition text. The software consists of 18 modules with over 60 problem types. OM Tools is easy to use and interpret, and is accompanied by a help file with text references. A new and updated version of OM Tools is available for this edition of the text.

**OM Skills Videos** This resource is a collection of videos done by students that provide excellent examples of the concepts illustrated in the text. These videos can be accessed in WileyPLUS.

**Darden Business Cases** Darden Business Publishing Cases delivered through the Wiley Custom Select website www.customselect.wiley.com.

Marketplace Operations Management Simulation Empowers students to make real-world decisions and apply what they learn in the classroom. www.marketplacesimulation.com

Data Analytics & Business Module With the emergence of Data Analytics transforming the business environment, Wiley has partnered with business leaders in the Business-Higher Education Forum (BHEF) to identify the competencies graduates need to be successful in their careers. As a result, WileyPLUS includes a new data analytics module with industry-validated content that prepares operations management students for a changing workforce.

**Real-World Video Activities** A new feature in WileyPLUS offers chapter-level graded analysis activities on cutting-edge business video content from Bloomberg.

#### Acknowledgments

The writing and revision of a textbook, like any large project, requires the help and creative energy of many people, and this is certainly not the exception. We especially appreciate the confidence, support, help, and friendship of our editor at Wiley. We also thank the Wiley staff members who helped with our book, including:

Alden Farrar, Associate Editor; Lindsey Myers, Instructional Designer; Jenny Geiler, Marketing Manager; Valerie Vargas, Production Editor; and numerous other people who work behind the scenes to whom we never saw or spoke. We are indebted to the reviewers of the text including: Robert Donnelly; Robert Aboolian, California State University San Marcos; Ajay Aggarwal, Millsaps College; Fred Anderson, Indiana University of Pennsylvania; Beni Asllani, University of Tennessee Chattanooga; Anteneh Ayanso, University of Connecticut, Storrs; Brent Bandy, University of Wisconsin, Oshkosh; Joe Biggs, California Polytechnic State University; Tom Bramorski, University of Wisconsin, Whitewater; Kimball Bullington, Middle Tennessee State University; Cem Canel, University of North Carolina, Wilmington; Janice Cerveny, Florida Atlantic University; Robert Clark, SUNY Stony Brook; Ajay Das, Baruch College CUNY; Kathy Dhanda, University of Portland; Susan Emens, Kent State University; Yee Fok, University of New Orleans; Phillip Fry, Boise State University; Mark Gershon, Temple University; Robert Greve, Oklahoma State University; Robert Frese, Maryville University; Jay Jayaram, University of South Carolina, Columbia; Vaidy Jayaraman, University of Miami; Serge Karalli, DePaul University; William Kime, University of New Mexico; Peter Klein, Ohio University; Howard Kraye, University of New Mexico, Albuquerque; John Kros, East Carolina University; Gopalan Kutty, Mansfield University; Bingguang Li, Albany State University; Royce Lorentz, Slippery Rock University; Sheldon Lou, California State University, San Marcos; Ken Mannino, Milwaukee School of Engineering; Lance Matheson, Virgina Tech; Duncan McDougall, Plymouth State University; Jaideep Motwani, Grand Valley State University; Hilary Moyes, University of Pittsburgh; Barin Nag, Towson University; Ozgur Ozluk, San Francisco State University; Amer Qureshi, University of Texas Arlington; Jim Robison, Sonoma State University; Raj Selladurai, Indiana University Northwest; Robert Setaputro, University of Wisconsin, Milwaukee; Jacob Simons, Georgia Southern University; Marilyn Smith, Winthrop University; Donna Stewart, University of Wisconsin, Stout; Donald Stout, St. Martin's College; Dothang Truong, Fayetteville State University; Elizabeth Trybus, California State University, Northridge; Ray Vankataraman, Pennsylvania State University, Erie; Timothy Vaughan, University of Wisconsin, Eau Claire; Mark Vrobelfski, University of Arizona; Gustavo Vulcano, New York University; Kevin Watson, University of New Orleans; Michel Whittenberg, University of Texas, Arlington; Hulya Yazici, University of Wisconsin, La Crosse; Jinfeng Yue, Middle Tennessee State University; and Xiaoqun Zhang, Pennsylvania State University, Harrisburg. We also thank the reviewers of the sixth edition, including: Ajay Aggarwal, Millsaps College; Binguang Li, Albany State University; Christina McCart, Roanoke College; Cuneyt Altinoz, East Carolina University; Dana Johnson, Michigan Technical University; David Frantz, Indiana University; Donald Stout, St. Martin's University; Doug Hales, University of Rhode Island; Drew Stapleton, University of Wisconsin, LaCrosse; Fataneh Taghaboni-Dutta, University of Michigan, Flint; Ike Ehie, Kansas State University; John Hebert, University of Akron; John Kros, East Carolina University; Kaushik Sengupta, Hofstra University; Larry White, Eastern Illinois University; Lewis Coopersmith, Rider University; Mohammad Sedaghat, Fairleigh Dickinson University; Morgan Henrie, University of Alaska, Anchorage; Phil Fry, Boise State University; Robert Aboolian, California State University, San Marcos; Robert Clark, SUNY, Stony Brook; Scott Hedin, Gonzaga University; Susan Emens, Kent State University, Trumbull; Tom Wilder, California State University, Chico; Zhiwei Zhu, University of Louisiana, Lafayette.

They contributed numerous suggestions, comments, and ideas that dramatically improved and changed this book over several editions. We offer our sincere thanks to these colleagues and hope that they can take some satisfaction in their contribution to our final product. We wish to thank our students who have class-tested, critiqued, and contributed to the first nine editions and this tenth edition from a consumer's point of view. We thank colleagues Michelle Seref, Virginia Tech, for creating a new version of OM Tools; Laura Clark, Virginia Tech, for her help with WileyPLUS; Ronny Richardson, Southern Polytechnic State University, who accuracy checked all of the supplements for this text. We are especially grateful to Tracy McCoy at Virginia Tech for her unstinting help, hard work, and patience.

R.S.R and B.W.T

## **Brief Contents**

| REF | ACE x   |
|-----|---|
| 1   | Introduction to Operations and Supply Chain Management 1 S1 Operational Decision-Making Tools: Decision Analysis 32                       |
| 2   | Quality Management 52   |
| 3   | Statistical Process Control 106  S3 Operational Decision-Making Tools: Acceptance Sampling 149  |
| 4   | Product Design 158  |
| 5   | Service Design 190  |
| 6   | Processes and Technology 224  |
| 7   | Capacity and Facilities Design <b>254 S7</b> Operational Decision-Making Tools: Facility Location Models <b>29</b> 3                      |
| 8   | Human Resources 313 S8 Operational Decision-Making Tools: Work Measurement 345  |
| 9   | Project Management 362  |
| 10  | Supply Chain Management Strategy and Design 415   |
| 11  | Global Supply Chain Procurement and Distribution 445  \$11 Operational Decision-Making Tools: Transportation and Transshipment Models 471 |
| 12  | Forecasting 494   |
| 13  | Inventory Management 553 S13 Operational Decision-Making Tools: Simulation 590  |
| 14  | Sales and Operations Planning 606 <b>\$14</b> Operational Decision-Making Tools: Linear Programming 643                                   |
| 15  | Resource Planning 676   |
| 16  | Lean Systems 717  |
| 17  | Scheduling 750  |
| PPE | NDIX A Normal Curve Areas 785   |
| PPE | NDIX B Solutions to Odd Problems 786  |

INDEX **792** 

## Contents

| PREFACE X  | Quality Management System 57   |
|--|--|
|  | Along the Supply Chain: Quality vs. Value in Denim  Jeans 58   |
| 1 Introduction to Operations and   | Along the Supply Chain: Applying Deming's PDCA Cycle in  |
| C I CI : M   | Education <b>59</b>  |
| Supply Chain Management 1  | Quality Tools 62   |
| Run Faster, Jump Higher 1  | Customers and Employees in Quality   |
| Along the Supply Chain: What Do Operations and Supply                                      | Management 66  |
| Chain Managers Do? 2   | Along the Supply Chain: Achieving Quality in Target's  |
| The Operations Function 3  | Supply Chain 67  |
| Mark Jackson: Marketing Manager for Pizza Hut 5  | Along the Supply Chain: Measuring Customer Satisfaction with Customer Feedback and Voice of the Customer |
| The Evolution of Operations and Supply Chain   | (VoC) at JetBlue <b>69</b>   |
| Management 6   | Along the Supply Chain: Quality and Value in   |
| Along the Supply Chain: Feeding America 9 Globalization 10                                 | Smartphones <b>70</b>  |
| Productivity and Competitiveness 13  | Quality in Services 72   |
| Strategy and Operations 16   | Along the Supply Chain: Two-Time Baldrige  |
| Along the Supply Chain: New Players Disrupt with   | National Quality Award Winner, Ritz-Carlton  |
| Innovation 20  | Hotels 73  |
| Organization of This Text 25   | Six Sigma 75   |
| Learning Objectives of This Course 25  | Along the Supply Chain: Six Sigma Highlights <b>75</b> Along the Supply Chain: Motorola's Six Sigma      |
| Summary / Key Terms / Questions / Problems   | Quality <b>76</b>  |
| Case Problem 1.1 Visualize This 29   | Along the Supply Chain: North Shore University Hospital:   |
| Case Problem 1.2 Whither an MBA at Strutledge? 30 Case Problem 1.3 Weighing Options at the | A Six Sigma Project Example 78   |
| Weight Club 30   | Along the Supply Chain: Six Sigma Success at Telefonica  |
| References 31  | Group <b>81</b>  |
|  | Quality Costs and Productivity 83  |
| C1 On soutional Desision Making  | Quality Awards 91  |
| <b>S1</b> Operational Decision-Making  | Along the Supply Chain: Baldrige National Quality Award  |
| Tools: Decision Analysis 32  | Winners in Healthcare: What It Takes 91  Along the Supply Chain: K&N Management, Baldrige                |
|  | National Quality Award Winner in Small   |
| Decision Analysis With and Without Probabilities 32  | Business 92  |
| Summary / Key Terms / Key Formulas / Solved Problems / Problems                            | ISO 9000 <b>93</b>   |
| Case Problem S1.1 Whither an MBA at Strutledge? 49   | Along the Supply Chain: ISO Certifications for Sustainability  |
| Case Problem S1.2 Transformer Replacement at   | and Social Responsibility 94   |
| Mountain States Electric Service <b>50</b>   | Summary / Key Terms / Key Formulas / Solved Problems /   |
| Case Problem S1.3 Evaluating Projects at Nexcom  | Questions / Problems   |
| Systems <b>50</b>  | Case Problem 2.1 Designing a Quality-Management  |
| References 51  | Program for the Internet at D4Q <b>103</b> Case Problem 2.2 Quality Management at State                  |
|  | University 103   |
| 2 Quality Management 52  | Case Problem 2.3 Quality Problems at the Tech  |
|  | Bookstores 104   |
| Quality and Value in Athletic Shoes 52   | Case Problem 2.4 Product Yield at Continental Luggage  |
| What Is Quality? 53  | Company 105  |
| Along the Supply Chain: Defining Quality 53  | References 105   |

| 3 Statistical Process Control 106                       | Design for Environment 171  Along the Supply Chain: Creating Fairphones 173 |
|---|---|
| Quality Control in Athletic Shoe Manufacturing 106      | Quality Function Deployment 175   |
| The Basics of Statistical Process Control 107           | Design for Robustness 179   |
| Along the Supply Chain: Quality Control in Smartphone   | Summary / Key Terms / Key Formulas / Solved Problems /                      |
| Manufacturing 108                                       | Questions / Problems  |
| Along the Supply Chain: Quality Food and Service at the | Case Problem 4.1 Not My Fault 187   |
| Cheesecake Factory 110                                  | Case Problem 4.2 Greening Product Design 187                                |
| Control Charts for Attributes 112                       | Case Problem 4.3 Lean and Mean 188  |
| Along the Supply Chain: Quality Control at Legal Sea    | References 189  |
| Foods 117   |   |
| Control Charts for Variables 117                        | 5 Service Design 190  |
| Control Chart Patterns 123                              |   |
| Along the Supply Chain: Using Control Charts for        | Customization and the Retail Experience 190                                 |
| Improving Healthcare Quality 123                        | The Service Economy 191   |
| SPC with Excel and OM Tools 126                         | Characteristics of Services 192   |
| Process Capability 127                                  | The Service Design Process 194  |
| Along the Supply Chain: Determining Quality             | Along the Supply Chain: Warby-Parker Game Changer 196                       |
| Process Parameters for Starbucks                        | Tools for Service Design 198  |
| Coffee Bags 128   | Along the Supply Chain: Creating WOW Service at                             |
| Along the Supply Chain: Design Tolerances at Harley-    | Zappos 200  |
| Davidson Company 132                                    | Waiting Line Analysis for Service Improvement 201                           |
| Summary / Key Terms / Key Formulas / Solved Problems /  | Summary / Key Terms / Key Formulas / Solved Problems /                      |
| Questions / Problems                                    | Questions / Problems  |
| Case Problem 3.1 Quality Control at Rainwater           | Case Problem 5.1 Streamlining the Refinancing                               |
| Brewery <b>146</b>                                      | Process 221   |
| Case Problem 3.2 Quality Control at Grass,              | Case Problem 5.2 Herding the Patient 222                                    |
| Unlimited <b>147</b>                                    | Case Problem 5.3 The College of Business Copy                               |
| Case Problem 3.3 Improving Service Time at Dave's       | Center 222  |
| Burgers 147   | Case Problem 5.4 Northwoods Backpackers 222                                 |
| References 148  | References 223  |
| <b>S3</b> Operational Decision-Making                   | 6 Processes and Technology 224  |
| Tools: Acceptance Sampling 149                          | Adidas's Boost Technology 224   |
|   | Process Planning 225  |
| Single-Sample Attribute Plan 150                        | Process Analysis 233  |
| Average Outgoing Quality 153                            | Process Innovation 235  |
| Double- and Multiple-Sampling Plans 154                 | Along the Supply Chain: Fat Tire Ale's Carbon                               |
| Summary / Key Terms / Solved Problems / Questions /     | Footprint 237   |
| Problems  | Anastasia Thatcher: Senior Business Process                                 |
|   | Manager for a Public Sector Healthcare                                      |
| 4 Product Design 158                                    | Company <b>241</b>  |
|   | Technology Decisions 241  |
| Nike's Flyknit 158                                      | Along the Supply Chain: 3D Printing and Other Advances                      |
| The Design Process 159                                  | in Additive Manufacturing 242   |
| Rapid Prototyping and Concurrent Design 161             | Summary / Key Terms / Key Formulas / Solved Problems /                      |
| Along the Supply Chain: Designing the Everyday 163      | Questions / Problems  |
| Technology in Design 168                                | Case Problem 6.1 A Manager's Woes 251                                       |
| Design Quality Reviews 169                              | Case Problem 6.2 Wrong Meds, Again! 252                                     |
| Along the Supply Chain: Jugaad, Design for              | Case Problem 6.3 The DPA Protocol 252                                       |

References **253** 

the Times 171

| 7 Capacity and Facilities Design 254   | Along the Supply Chain: Creating Sustainable Workplaces <b>323</b>                       |
|--|--|
| Adidas's Speedfactories 254 Capacity Planning 255  | Managing Diversity in the Workplace 324 Along the Supply Chain: English in the           |
| • •  | Workplace <b>325</b>   |
| Along the Supply Chain: Is There Really a Starbucks at Every Corner? <b>257</b>                                  | Along the Supply Chain: A Commitment to a Diverse and Inclusive Workplace at Hershey 326 |
| Facilities 257   |  |
| Along the Supply Chain: Tesla's Gigafactories Produce<br>Energy As Well As Batteries and Solar Panels <b>258</b> | Along the Supply Chain: Supplier Workplace Sustainability at Apple 328                   |
| Basic Layouts 259  | Job Design 328   |
| Along the Supply Chain: Stihl's Manufacturing  | Job Analysis 331   |
| Complex 262  | Learning Curves 335  |
| Along the Supply Chain: Airbus Comes to Alabama <b>264</b>   | Summary / Key Terms / Key Formula / Solved Problem /                                     |
| Designing Process Layouts 264  | Questions / Problems   |
| Designing Service Layouts 269  | Case Problem 8.1 Maury Mills 342   |
| Along the Supply Chain: Inviting Retail Layouts 270  | References <b>344</b>  |
| Designing Product Layouts 270  | <b>\$8</b> Operational Decision-Making   |
| Hybrid Layouts 274   |  |
| Summary / Key Terms / Key Formulas / Solved Problems / Questions / Problems                                      | Tools: Work Measurement 345  |
| Case Problem 7.1 Workout Plus 289  | Time Studies 345   |
| Case Problem 7.2 Photo Op—Please Line Up 290   | Work Sampling 353  |
| Case Problem 7.3 The Grab n Go Café 290  | Summary / Key Terms / Key Formulas / Solved Problems /                                   |
| References 292   | Questions / Problems   |
|  | Case Problem S8.1 Measuring Faculty Work Activity at                                     |
| <b>S7</b> Operational Decision-Making  | State University <b>361</b>  |
| · · · · · · · · · · · · · · · · · · ·  | References <b>361</b>  |
| Tools: Facility Location   |  |
| Models 293   | 9 Project Management 362   |
| Types of Facilities 293  | Innovative Sustainable Projects in the Athletic Shoe                                     |
| Location-Analysis Techniques 298   | Industry 362   |
| Summary / Key Terms / Key Formulas / Solved Problems /   | Project Planning 363   |
| Questions / Problems   | Along the Supply Chain: ROI of Sustainability Projects at                                |
| Case Problem S7.1 Selecting a European   | Adidas 366   |
| Distribution Center Site for American International  | Along the Supply Chain: Transoceanic Cable-laying  |
| Automotive Industries 312  | Projects <b>367</b>  |
| References 312   | Along the Supply Chain: Sustainable Wind Farm  |
|  | Projects <b>370</b>  |
| 8 Human Resources 313  | Global Cultural and Diversity Issues in Project  Management 371                          |
| A Commitment to Worker Sustainability in the Athletic  | Project Scheduling and Control 372   |
| Shoe Industry 313  | Along the Supply Chain: Cross-Cultural Project Teams in                                  |
| Employees 314  | China <b>372</b>   |
| Human Resources and Quality Management 315   | Along the Supply Chain: Handling Contingencies for the                                   |
| The Changing Nature of Human Resource  | National Museum of African American History and  |
| Management 316   | Culture Construction Project 376   |
| Along the Supply Chain: Human Resources Management   | Along the Supply Chain: Internet of Things (IoT)   |
| at Baldrige National Quality Award-Winning   | Projects 377   |
| Companies 318  | CPM/PERT 378   |
| Contemporary Trends in Human Resource  | Along the Supply Chain: A Restoration Project for an Iconic                              |
| Management 319   | Historical Relic 379   |

| Probabilistic Activity Times 386                           | E-Procurement 449   |
|--|---|
| Along the Supply Chain: Global Data Center Construction    | Along the Supply Chain: Spend Analysis at Mount Sinai                   |
| Projects <b>389</b>  | Medical Center <b>450</b>   |
| Microsoft Project 392                                      | Distribution 451  |
| Project Crashing and Time-Cost Trade-Off 395               | Along the Supply Chain: China and Apple's Global Supply                 |
| Summary / Key Terms / Key Formulas / Solved Problem /      | Chain <b>453</b>  |
| Questions / Problems                                       | Transportation 456  |
| Case Problem 9.1 The Bloodless Coup Concert 412            | Along the Supply Chain: Mammoth Global Supply Chain                     |
| Case Problem 9.2 Moore Housing Contractors 413             | Company: Maersk 459   |
| References 414   | The Global Supply Chain 459   |
| 10 0 1 01 1 14   | Along the Supply Chain: Global Supply Chain Management                  |
| <b>10</b> Supply Chain Management                          | at Li & Fung 460  |
| Strategy and Design 415                                    | Along the Supply Chain: Sustainability Initiatives at                   |
|  | Lego <b>463</b> Along the Supply Chain: U.S. Nearshoring in Central and |
| Athletic Shoe Supply Chain Strategy at Nike 415            | South America 466   |
| Supply Chains 416  | Key Terms / Questions   |
| Along the Supply Chain: Adidas's Supply Chain              | Case Problem 11.1 Somerset Furniture Company's Global                   |
| Structure <b>419</b>                                       | Supply Chain—Continued 470  |
| Along the Supply Chain: The Denim Jeans Supply             |   |
| Chain 420  | <b>C11</b> 0 ID W.I.  |
| The Management of Supply Chains 421                        | <b>S11</b> Operational Decision-Making                                  |
| Along the Supply Chain: Supply Chain Resiliency at Cisco   | Tools: Transportation and   |
| Systems 424 Supply Chain Sustainability 424                | Transshipment Models 471  |
| Along the Supply Chain: Walmart's Commitment to            |   |
| Sustainability <b>425</b>                                  | The Transportation Model 471  |
| Along the Supply Chain: Reducing Costs with Sustainability | The Transshipment Model 477   |
| at UPS <b>426</b>  | Summary / Key Terms / Solved Problem / Problems                         |
| Information Technology: A Supply Chain Enabler 426         | Case Problem S11.1 Stateline Shipping and Transport                     |
| Along the Supply Chain: Smartphone Supply Chain            | Company 491   |
| Strategies at Samsung and Apple 427                        | Case Problem S11.2 Global Supply Chain Management at                    |
| Along the Supply Chain: Blockchain Strategies at IBM,      | Cantrex Apparel International 492                                       |
| Maersk, Walmart, and UPS 432                               | References 493  |
| Supply Chain Integration 433                               |   |
| Along the Supply Chain: Starbucks's Acclaimed Supply       | 12 Forecasting 494  |
| Chain <b>434</b>   | - Torecasting 434   |
| Measuring Supply Chain Performance 435                     | Forecasting the Global Athletic Shoe Market 494                         |
| Along the Supply Chain: Amazon, a Supply Chain             | The Strategic Role of Forecasting in Supply Chain                       |
| "Master" <b>437</b>  | Management 496  |
| Summary / Key Terms / Key Formulas / Solved Problem /      | Components of Forecasting Demand 498                                    |
| Questions / Problems                                       | Along the Supply Chain: Forecasting Denim Jeans                         |
| Case Problem 10.1 Somerset Furniture Company's Global      | Trends 499  |
| Supply Chain 443 References 444                            | Moving Average 502  |
| releightes 444   | Along the Supply Chain: Global Supply Chain Forecasting at              |
| <b>11</b> Global Supply Chain Procurement                  | Hershey's <b>502</b>  |
| 11 2   | Along the Supply Chain: Forecasting the Global                          |
| and Distribution 445                                       | Smartphone Market <b>505</b>  |
|  | Exponential Smoothing 506   |

Linear Trend Line 511

Seasonal Adjustments 513

Distribution at Zara 515

Along the Supply Chain: Demand Forecasting for Global

Adidas's Global Supply Chain Innovations 445

Along the Supply Chain: World Class Supply Chain

Management at Inditex Group 447

Procurement 446

Forecast Accuracy 516

| Along the Supply Chain: Forecasting Empty Shipping                             | Problems   |
|--|--|
| Containers 521   | References <b>605</b>  |
| Time Series Forecasting Using Excel 522  |  |
| Regression Methods 525   | 14 Sales and Operations Planning 606                         |
| Data Mining 532  |  |
| Summary / Key Terms / Key Formulas / Solved Problems /<br>Questions / Problems | PUMA Speeds Ahead with Demand Planning and Mobile Access 606 |
| Case Problem 12.1 Forecasting at State   | The Sales and Operations Planning Process 607                |
| University <b>550</b>  | Strategies for Adjusting Capacity 609                        |
| Case Problem 12.2 The University Bookstore Student                             | Along the Supply Chain: Chevron's Best Mix 610               |
| Computer Purchase Program 550  | Along the Supply Chain: Supply and Demand in the Spirits     |
| Case Problem 12.3 Cascades Swim Club <b>551</b>                                | Industry 612   |
| Case Problem 12.4 Forecasting Passenger Arrivals at the                        | Strategies for Managing Demand 613                           |
| Gotham International Airport 551   | Along the Supply Chain: Disney's Magic Numbers <b>614</b>    |
| References 552   | Quantitative Techniques for Aggregate Planning 615           |
| 12   | The Hierarchical Nature of Planning 627                      |
| 13 Inventory Management 553  | Aggregate Planning for Services 629                          |
|  | Summary / Key Terms / Solved Problems / Questions /          |
| Inventory Management at Nike 553   | Problems   |
| The Role of Inventory 554  | Case Problem 14.1 Seats for Sale 641                         |
| Inventory in Supply Chain Management 555                                       | Case Problem 14.2 Erin's Energy Plan 642                     |
| The Elements of Inventory Management 557                                       | References <b>642</b>  |
| Inventory Control Systems 559  |  |
| Along the Supply Chain: Inventory Management at                                | <b>\$14</b> Operational Decision-Making                      |
| Zara <b>562</b>  | Tools: Linear Programming 643                                |
| Economic Order Quantity Models 563   |  |
| Quantity Discounts 570   | Model Formulation 644  |
| Along the Supply Chain: Vendor-Managed Inventory (VMI)                         | Graphical Solution Method 646                                |
| at Dell 570  | Linear Programming Model Solution 650                        |
| Reorder Point 573  | Summary / Key Terms / Solved Problems / Questions /          |
| Along the Supply Chain: Improving Inventory                                    | Problems   |
| Management and Reducing Stockouts at   | Case Problem S14.1 Mosaic Tile Company 671                   |
| Target <b>575</b>  | Case Problem S14.2 Summer Sports Camp at State               |
| Along the Supply Chain: World-Class Inventory                                  | University 672   |
| Management at Apple 577  | Case Problem S14.3 Spring Garden Tools 672                   |
| Order Quantity for a Periodic Inventory  | Case Problem S14.4 Walsh's Juice Company 673                 |
| System 578   | Case Problem S14.5 Julia's Food Booth 673                    |
| Summary / Key Terms / Key Formulas / Solved Problems /                         | Case Problem S14.6 The Sea Village Amusement                 |
| Questions / Problems   | Park <b>674</b>  |
| Case Problem 13.1 The Instant Paper Clip Office Supply                         | References 675   |
| Company 587  |  |
| Case Problem 13.2 The Texas Gladiators Apparel Store 587                       | <b>15</b> Resource Planning 676                              |
| Case Problem 13.3 Pharr Foods Company 588                                      |  |
| References 588   | Nike's Checkered History with ERP Systems 676                |
|  | Material Requirements Planning (MRP) 678                     |
| <b>\$13</b> Operational Decision-Making  | Capacity Requirements Planning (CRP) 693                     |
|  | Vignesh Ramachandran: Systems Auditor for a Big Four         |
| Tools: Simulation 590  | Accounting Firm 698  |
|  | Enterprise Resource Planning (ERP) 699                       |
| Monte Carlo Simulation 590   | John Snead: Senior Manager of Financial Planning and         |
| Computer Simulation with Excel 594   | Analysis for Air Products <b>700</b>                         |
| Areas of Simulation Application 599  | Customer Relationship Management (CRM) 704                   |

Summary / Key Terms / Solved Problems / Questions /

| Supply Chain Management (SCM) 704 Product Lifecycle Management (PLM) 704             | 17 Scheduling 750   |  |  |
|--|---|--|--|
| Connectivity, Integration, Big Data, and the Cloud 705                               | Scheduling Variety 750  |  |  |
| Summary / Key Terms / Solved Problems / Questions /                                  | Objectives in Scheduling 751  |  |  |
| Problems   | Loading 752   |  |  |
| Case Problem 15.1 Just ERP 714   | Along the Supply Chain: Scheduling Major League Baseball                  |  |  |
| Case Problem 15.2 It's Snowing Again! <b>714</b> Case Problem 15.3 Hosuki <b>715</b> | Umpires <b>752</b>  |  |  |
| References 716   | Sequencing 755  |  |  |
| Neiterences 120  | Along the Supply Chain: Solving Tough Scheduling                          |  |  |
| <b>16</b> Lean Systems 717   | Problems in Healthcare 757  |  |  |
|  | Monitoring 764  Margie Deck: Plant Manager 768                            |  |  |
| Nike's Lean Philosophy 717   | Advanced Planning and Scheduling Systems 768                              |  |  |
| The Basic Elements of Lean Production 718  | Along the Supply Chain: Analytics at Airbnb 769 Theory of Constraints 770 |  |  |
| Along the Supply Chain: Kata at La-Z-Boy 732   |   |  |  |
| Nicole Sanders: Commodity Manager for Danaher  | Employee Scheduling 773   |  |  |
| Motion 734 Implementing Lean Systems 737   | Summary / Key Terms / Key Formulas / Solved Problems /                    |  |  |
| Along the Supply Chain: Lean R&D 738   | Questions / Problems  |  |  |
| Lean Six Sigma 738   | Case Problem 17.1 America Reads & America Counts 783                      |  |  |
| Value Stream Mapping (VSM) 739   | Case Problem 17.2 From a Different Perspective <b>783</b>                 |  |  |
| Lean and the Environment 741   | References 784  |  |  |
| Lean Services 741  |   |  |  |
| Along the Supply Chain: Lean at Virginia Mason Healthcare                            | APPENDIX A Normal Curve Areas 785   |  |  |
| Center 743   | APPENDIX B Solutions to Odd Problems 786                                  |  |  |
| Summary / Key Terms / Key Formula / Questions /                                      | INDEX <b>792</b>  |  |  |
| Problems   |   |  |  |
| Case Problem 16.1 The Blitz Is On 747 Case Problem 16.2 Where's My Cart? 747         |   |  |  |
| Case Problem 16.3 Leaning the Warehouse 749  |   |  |  |
| References 749   |   |  |  |

CHAPTER 1

## Introduction to Operations and Supply Chain Management



#### LEARNING OBJECTIVES

#### After reading this chapter, you will be able to:

- Describe what the operations function is and how it relates to other business functions.
- Discuss the key factors that have contributed to the evolution of operations and supply chain management.
- Discuss how and why businesses operate globally and the importance of globalization in supply chain management.
- Calculate and interpret productivity measures used for measuring competitiveness.
- Discuss the importance of operations and supply chain management to a firm's strategy and the process of developing, aligning, and deploying strategy.

#### Run Faster, Jump Higher

Are you a runner? Do you play basketball, football, or soccer? Like to hike or hit the gym? All of these activities require special shoes, and there are lots of different companies ready to sell you just the right pair. Nike, of course, and Adidas, but also New Balance, Fila, Saucony, Puma, ASICS, and more.

What does it take to design, source, make, and deliver athletic shoes to customers and stores around the world? For one, it's knowing your customers and the latest technology. It's managing a global supply chain, ensuring quality, protecting workers, and looking out for the environment. It's also forecasting demand, planning production, and deciding how much and where to hold inventory. It's selecting a good IT system and configuring it to your needs, and it's continuously improving your operations to meet or exceed quality, cost, and delivery goals.

In this text, we use athletic shoes to illustrate these types of operations and supply chain decisions in the lead-in to each chapter. How your shoes are made is a fascinating story, but so too are the subplots of global trade policy, smart materials, supplier disruption, and zero waste. We hope you enjoy this journey into the world of shoes and the shoe supply chain. You'll never look at footwear the same again.

Operations management designs, operates, and improves productive systems—systems for getting work done. Operations managers are found in banks, hospitals, factories, and government. They design systems, ensure quality, produce products, and deliver services. They work with customers and suppliers, the latest technology, and global partners. They solve problems, reengineer processes, innovate, and integrate. Operations is more than planning and controlling; it's doing. Whether it's superior quality, speed-to-market, customization, or low cost, excellence in operations is critical to a firm's success. What do operations and supply chain managers do? The Along the Supply Chain box next describes the jobs of three different operations and supply chain managers.

#### **Operations management**

The design, operation, and improvement of productive systems.

#### **Along the Supply Chain**

### What Do Operations and Supply Chain Managers Do?

Operations and supply chain managers are the *improvement people*, the realistic, hard-nosed, make-it-work, get-it-done people; the planners, coordinators, and negotiators. They perform a variety of tasks in many different types of businesses and organizations.





Let's meet Claire Thielen, director of business intelligence for a healthcare system; Ada Liu, division manager for Li & Fung Trading Company; and Erin Hiller, food technologist at a major branded food manufacturer.

Claire Thielen is a healthcare professional who specializes in decision support, process improvement, and organizational performance. She facilitates interdisciplinary teams as they pursue continuous quality improvement projects and analyzes methods and systems for managing information. Her projects include determining staffing patterns and workflow for computerized scheduling systems; consolidating policies, procedures, and practices for hospital mergers; developing and implementing balanced scorecards and benchmarking reports; designing clinical studies of new medication effectiveness; and conducting training sessions on process mapping and analysis. Claire Thielen improves quality, productivity, and information in the healthcare industry.

Ada Liu is a division manager for Li & Fung, a global sourcing company. She coordinates global production and distribution



for major players in the garment industry. For one particular trouser order, she had the fabric woven in China (for their unique dyeing process), chose fasteners from Hong Kong and Korea (for their durability), and sent the raw materials to Guatemala for sewing (for their basic skills, low cost, and proximity to the United States). If problems should arise, Liu can reroute the order to one of its 7500 suppliers in 37 countries. Ada Liu is a supply chain expert for Li & Fung.

Erin Hiller is a food technologist at a major branded food manufacturer. She works in research and development (R&D) devising, developing, and testing new products, as shown in the photo. For part of her job, she travels to manufacturing plants across the country to monitor the ramp-up of production for consumer food products with new formulas or ingredients. She verifies that correct procedures are being followed, samples and tests output for quality and consistency, and revises formulaic recipes as required. She also evaluates new and emerging technologies and determines whether they would be beneficial to product lines and manufacturing operations. Erin Hiller brings fresh designs to the market, keeps operations up to date, and ensures the safety and quality of the foods you eat every day.

**Sources:** Claire Theilen, LinkedIn, accessed January 4, 2019; Joanne Lee-Young, "Furiously Fast Fashions," *The Industry Standard Magazine*, (June 22, 2001); Interview with Erin Hiller (January 3, 2019).

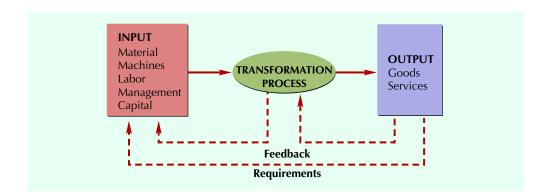


FIGURE 1.1 Operations as a **Transformation Process** 

Operations is often defined as a transformation process. As shown in Figure 1.1, inputs (such as material, machines, labor, management, and capital) are transformed into outputs (goods and services). Requirements and feedback from customers are used to adjust factors in the transformation process, which may in turn alter inputs. In operations management, we try to ensure that the transformation process is performed efficiently and that the output is of greater value than the sum of the inputs. Thus, the role of operations is to create value. The transformation process itself can be viewed as a series of activities along a value chain extending from supplier to customer.

The input-transformation-output process is characteristic of a wide variety of operating systems. In an automobile factory, sheet steel is formed into different shapes, painted and finished, and then assembled with thousands of component parts to produce a working automobile. In an aluminum factory, various grades of bauxite are mixed, heated, and cast into ingots of different sizes. In a hospital, patients are helped to become healthier individuals through special care, meals, medication, lab work, and surgical procedures. Obviously, "operations" can take many different forms. The transformation process can be

physical, as in manufacturing operations;

locational, as in transportation or warehouse operations;

exchange, as in retail operations; physiological, as in healthcare; psychological, as in entertainment; or

informational, as in communication.

#### The Operations Function

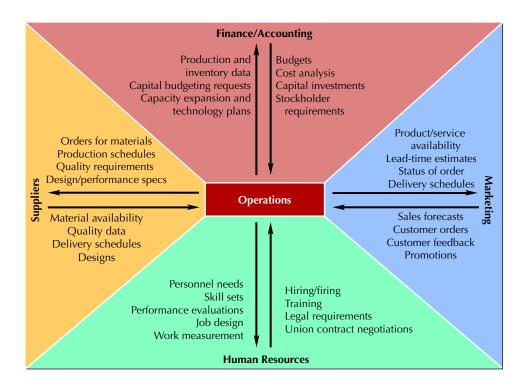
Activities in operations management (OM) include organizing work, selecting processes, arranging layouts, locating facilities, designing jobs, measuring performance, controlling quality, scheduling work, managing inventory, and planning production. Operations managers deal with people, technology, and deadlines. These managers need good technical, conceptual, and behavioral skills. Their activities are closely intertwined with other functional areas of a firm.

The four primary functional areas of a firm are marketing, finance, operations, and human resources. As shown in Figure 1.2, for most firms, operations is the technical core or "hub" of the organization, interacting with the other functional areas and suppliers to produce goods and provide services for customers. For example, to obtain monetary resources for production, operations provides finance and accounting with production and inventory data, capital budgeting requests, and capacity expansion and technology plans. Finance pays workers and suppliers, performs cost analyses, approves capital investments, and communicates requirements of shareholders and financial markets. Marketing provides operations with sales forecasts, customer orders, customer feedback, and information on promotions and product development. Operations, in turn, provides marketing with information on product or service availability, lead-time estimates, order status, and delivery schedules. For personnel needs, operations relies on human resources to recruit, train, evaluate, and compensate workers and to assist with legal issues, job design, and union activities. Outside the organization, operations interacts with suppliers to order materials or services, communicate production and delivery requirements, certify quality, negotiate contracts, and finalize design specifications.

**Operations** A function or system that transforms inputs into outputs of greater value.

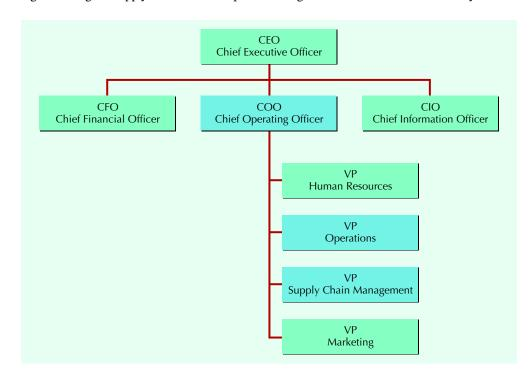
Value chain A series of activities from supplier to customer that add value to a product or service.

FIGURE 1.2 Operations as the Technical Core



As a field of study, operations brings together many disciplines and provides an integrated view of business organizations. Operations managers are in demand in business, industry, and government. Chief operating officers (COOs) run major corporations as shown in Figure 1.3, vice-presidents of operations and supply chain management oversee scores of departments, facilities, and employees. Typical jobs for new college graduates include business process analyst, inventory analyst, project coordinator, unit supervisor, supply chain analyst, materials manager, quality assurance specialist, production scheduler, and logistics planner. Even if you do not pursue a career in operations and supply chain management, you'll be able to use the ideas you learn in this course to organize work, ensure quality, and manage processes. Regardless of your major, you can apply some aspect of operations and supply chain management to your future career—as did Mark, Nicole, John, Vignesh, Margie, and Anastasia, who tell their stories in Figure 1.4 and the OM Dialogues "Along the Supply Chain boxes" dispersed throughout the text. Mark Jackson's story follows.

FIGURE 1.3 Sample
Organizational Structure





MARKETING Mark: "How can you do a good job marketing a product if you're unsure of its quality or delivery status?"



MANAGEMENT Margie: "We use so many things you learn in an operations class—scheduling, lean production, theory of constraints, and tons of quality tools."



ACCOUNTING Vignesh: "As an auditor you must understand the fundamentals of operations management."



INFORMATION TECHNOLOGY Nicole: "IT is a tool, and there's no better place to apply it than in operations."



FINANCE John: "Most of our capital budgeting requests are from operations, and most of our cost savings, too."



**ECONOMICS** Anastasia: "It's all about processes. I live by flowcharts and Pareto analysis."

Source: Roberta Russell

FIGURE 1.4 How Is Operations Relevant to My Major?

#### Mark Jackson

#### **Marketing Manager for Pizza Hut**



As regional marketing manager for Pizza Hut, I'm responsible for 21 stores. It's my job to make sure each store is operating properly and, when new products come out, to see that they are given the attention they deserve. I also coach managers and employees about their job and their relationship with the customer.

You would think that a marketing manager's job would be concerned solely with advertising, special promotions, store signage, customer service, and the like. But we also deal with quality, forecasting, logistics, and other operational issues. Marketing and operations are almost inseparable in services. We can come out with a new product and spend megabucks advertising it, but if the product is not made or delivered properly, all is lost.

The most important aspect of quality is consistency—so that the customer gets the same pizza at any Pizza Hut from whichever cook happens to be on shift. We have exact standards and specifications for our products, and it's important that operating procedures be followed.

Scheduling is somewhat of a headache because of staff turnover and individual limitations on working hours. Some of that is alleviated in our new system where we allow employees to request days off up to six months in advance. They can put requests into the system when they clock in each day, and they can view upcoming schedules.

Our forecasting system keeps historical data on sales by hour and day of the week five years back. Forecasts are weighted averages of past demand—usually 60% of the past two weeks' sales and 40% of the past six weeks' sales. A manager can freeze the forecast and make manual adjustments, such as increasing demand during a home football game weekend or when a local festival is under way. Managers can also enter notes into the system when unusual occurrences affect demand, like a snowstorm. When the forecast is set, it generates a labor plan for the week, along with prep plans for salad, dough, breadsticks, and so forth. The labor plan just specifies the number of workers needed; it is up to the manager to do the detailed scheduling of individuals.

After quality, it's all about speed of delivery—whether to the customer's table or to the customer's home. We have initiatives such as Ready for Revenue where we pre-sauce and pre-cheese in anticipation of customer orders, and Aces in Their Places where we make sure the best people are scheduled and ready to go for peak demand periods. As for delivery, we keep track of the percentage of deliveries under 39 minutes and the percentage of deliveriesto-promise. We found we could significantly reduce the number of drivers needed (and keep the same customer satisfaction numbers) by promising delivery within 39 minutes rather than 30. We also are more efficient now that dispatching divides our delivery areas into delivery pods and uses computerized estimates of transit time.

Now that you are aware of how operations might relate to your interests, let's take a brief look at how the field of operations and supply chain management (OSM) has evolved to its present state.

#### The Evolution of Operations and Supply **Chain Management**

Although history is full of amazing production feats—the pyramids of Egypt, the Great Wall of China, the roads and aqueducts of Rome—the widespread production of consumer goods—and thus, operations management—did not begin until the Industrial Revolution in the 1700s. Prior to that time, skilled craftspersons and their apprentices fashioned goods for individual customers from studios in their own homes. Every piece was unique, hand-fitted, and made entirely by one person, a process known as **craft production**. Although *craft production* still exists today, the availability of coal, iron ore, and steam power set into motion a series of industrial inventions that revolutionized the way work was performed. Great mechanically powered machines replaced the laborer as the primary factor of production and brought workers to a central location to perform tasks under the direction of an "overseer" in a place called a "factory." The revolution first took hold in textile mills, grain mills, metalworking, and machine-making facilities.

Around the same time, Adam Smith's Wealth of Nations (1776) proposed the division of labor, in which the production process was broken down into a series of small tasks, each performed by a different worker. The specialization of the workers on limited, repetitive tasks allowed them to become very proficient at those tasks and further encouraged the development of specialized machinery.

The introduction of interchangeable parts by Eli Whitney (1790s) allowed the manufacture of firearms, clocks, watches, sewing machines, and other goods to shift from customized one-at-a-time production to volume production of standardized parts. This meant the factory needed a system of measurements and inspection, a standard method of production, and supervisors to check the quality of the worker's production.

Advances in technology continued through the 1800s. Cost accounting and other control systems were developed, but management theory and practice were virtually nonexistent.

In the early 1900s an enterprising laborer (and later chief engineer) at Midvale Steel Works named Frederick W. Taylor approached the management of work as a science. Based on observation, measurement, and analysis, he identified the best method for performing each job. Once determined, the methods were standardized for all workers, and economic incentives were established to encourage workers to follow the standards. Taylor's philosophy became known as scientific management. His ideas were embraced and extended by efficiency experts Frank and Lillian Gilbreth, Henry Gantt, and others. One of Taylor's biggest advocates was Henry Ford.

Henry Ford applied scientific management to the production of the Model T in 1913 and reduced the time required to assemble a car from a high of 728 hours to 1½ hours. A Model T chassis moved slowly down a conveyor belt with six workers walking alongside it, picking up parts from carefully spaced piles on the floor and fitting them to the chassis. The short assembly time per car allowed the Model T to be produced in high volumes, or "en masse," yielding the name mass production.

American manufacturers became adept at mass production over the next 50 years and easily dominated manufacturing worldwide. The human relations movement of the 1930s, led by Elton Mayo and the Hawthorne studies, introduced the idea that worker motivation, as well as the technical aspects of work, affected productivity. Theories of motivation were developed by Frederick Herzberg, Abraham Maslow, Douglas McGregor, and others. Quantitative models and techniques spawned by the operations research groups of World War II continued to develop and were applied successfully to manufacturing and services. Computers and automation led still another upsurge in technological advancements applied to operations. These events are summarized in Table 1.1.

**Craft production** The process of handcrafting products or services for individual customers.

**Division of labor** Dividing a job into a series of small tasks each performed by a different worker.

Interchangeable parts The standardization of parts initially as replacement parts enabled mass production.

#### Scientific management

The systematic analysis of work methods.

Mass production The high-volume production of a standardized product for a mass market.

TABLE 1.1 Historical Events in Operations Management

| Era                      | <b>Events/Concepts</b>   | Dates          | Originator   |
|--------------------------|--|----------------|--|
| Industrial Revolution    | Steam engine   | 1769           | James Walt   |
|                          | Division of labor  | 1776           | Adam Smith   |
|                          | Interchangeable parts  | 1790           | Eli Whitney  |
| Scientific<br>Management | Principles of scientific management  | 1911           | Frederick W. Taylor  |
|                          | Time and motion studies  | 1911           | Frank and Lillian Gilbreth                                     |
|                          | Activity scheduling chart  | 1912           | Henry Gantt  |
|                          | Moving assembly line   | 1913           | Henry Ford   |
| Human Relations          | Hawthorne studies  | 1930           | Elton Mayo   |
|                          | Motivation theories  | 1940s          | Abraham Maslow   |
|                          |  | 1950s          | Frederick Herzberg   |
|                          |  | 1960s          | Douglas McGregor   |
| Operations Research      | Linear programming   | 1947           | George Dantzig   |
|                          | Digital computer   | 1951           | Remington Rand   |
|                          | Simulation, waiting line theory, decision theory,  | 1950s          | Operations research groups                                     |
|                          | PERT/CPM   | 1060           | I LOUIS INTO LA  |
|                          | MRP<br>EDI, CIM  | 1960s<br>1970s | Joseph Orlicky, IBM, and others                                |
| 0 11: P 1 :              | · · · · · · · · · · · · · · · · · · ·  |                | Auto industry, DARPA   |
| Quality Revolution       | JIT (just-in-time)   | 1970s          | Taiichi Ohno (Toyota)  |
|                          | TQM (total quality management)   | 1980s          | W. Edwards Deming,<br>Joseph Juran                             |
|                          | Strategy and operations  |                | Wickham Skinner, Robert<br>Hayes                               |
|                          | Reengineering  | 1990s          | Michael Hammer, James<br>Champy                                |
|                          | Six Sigma  | 1990s          | GE, Motorola   |
| Internet Revolution      | Internet, WWW  | 1990s          | ARPANET, Tim Berners-Lee                                       |
|                          | ERP, supply chain management,  |                | SAP, Oracle, Dell, Apple                                       |
|                          | E-commerce, social networking  | 2000s          | Amazon, Yahoo!, eBay, Google, Facebook, YouTube, Twitter, etc. |
| Globalization            | World Trade Organization   | 1990s          | GATT, 164 countries  |
|                          | European Union   |                | Europe   |
|                          | Global supply chains   | 2000s          | China, India   |
|                          | Outsourcing  |                | Emerging economies   |
| Sustainability           | Global warming<br>Carbon footprint   | 2010s          | Numerous companies, scientists, statesmen, and governments     |
|                          | Green products Corporate social  | Today          | World Economic Forum,  |
|                          | responsibility (CSR)   |                | Kyoto Protocol   |
|                          | UN Global Compact  |                | United Nations   |
| Digital Revolution       | Big data, 3D printing,<br>Internet of Things (IoT),<br>Smart cities,<br>Autonomous vehicles, drones,<br>Privacy and security | Today          | Google, Apache, P&G, MIT,<br>NSF, Amazon, and others           |

**Quality revolution** An emphasis on quality and the

strategic role of operations.

**Lean production** An adaptation of mass production that prizes quality and flexibility.

#### Supply chain management

Managing the flow of information, products, and services across a network of customers, enterprises, and suppliers.

**Resilience** The ability to bounce back, change, or adapt in response to a disaster, failure, or disruption.

From the Industrial Revolution through the 1960s, the United States was the world's greatest producer of goods and services, as well as the major source of managerial and technical expertise. But in the 1970s and 1980s, industry by industry, U.S. manufacturing superiority was challenged by lower costs and higher quality from foreign manufacturers, led by Japan. Several studies published during those years confirmed what the consumer already knew—U.S.-made products of that era were inferior and could not compete on the world market. Early rationalizations that the Japanese success in manufacturing was a cultural phenomenon were disproved by the successes of Japanese-owned plants in the United States, such as the Matsushita purchase of a failing Quasar television plant in Chicago from Motorola. Part of the purchase contract specified that Matsushita had to retain the entire hourly workforce of 1000 persons. After only two years, with the identical workers, half the management staff, and little or no capital investment, Matsushita doubled production, cut assembly repairs from 130% to 6%, and reduced warranty costs from \$16 million a year to \$2 million a year. You can bet Motorola took notice, as did the rest of U.S. industry.

The **quality revolution** brought with it a realization that production should be tied to consumer demand. Product proliferation, shortened product lifecycles, shortened product development times, changes in technology, more customized products, and segmented markets did not fit mass production assumptions. Using a concept known as just-in-time, Toyota changed the rules of production from mass production to **lean production**, a system that prizes flexibility (rather than efficiency) and quality (rather than quantity).

The renewed emphasis on quality and the *strategic importance* of operations made some U.S. companies competitive again. Others continued to stagnate, buoyed temporarily by the expanding economies of the Internet era and globalization. Productivity soared as return on investment in information technology finally came to fruition. New types of businesses and business models emerged, such as Amazon, Google, and eBay, and companies used the Internet to connect with customers and suppliers around the world. The inflated expectations of the dot-com era came to an end and, coupled with the terrorist attacks of 9/11 and their aftermath, brought many companies back to reality, searching for ways to cut costs and survive in a global economy. They found relief in the emerging economies of China and India and began accelerating the outsourcing of not only goods production, but also services, such as information technology, call centers, and other business processes. The outsourcing of business processes brought with it a new awareness of business-to-business (B2B) services.

With more and more activities taking place outside the enterprise in factories, distribution centers, offices, and stores overseas, managers needed to develop skills in coordinating operations across a global supply chain. The field of **supply chain management** was born to manage the flow of information, products, and services across a network of customers, enterprises, and supply chain partners. In Figure 1.1, we depicted operations as a transformation process. Extending that analogy in **Figure 1.5**, supply chain management concentrates on the input and output sides of transformation processes. Increasingly, however, as the transformation process is performed by suppliers who may be located around the world, the supply chain manager is also concerned with the timeliness, quality, and legalities of the supplier's operations.

The era of globalization was in full swing in 2008 when a financial crisis brought on by risky loans, inflated expectations, and unsavory financial practices brought the global economy to a standstill. Operations and supply chain management practices based on assumptions of growth had to be reevaluated for declining markets and resources. Companies began to reassess the value of their business, their customers, and their suppliers with an eye toward focusing on the most critical factors to sustain their business through the downturn.

Thus began the *era of sustainability*, in which countries, companies, and industries evaluated what it takes to sustain the health of their enterprise or people in the long term. This is especially important in light of climate change, natural and man-made disasters, scarcity of resources, and the competitive landscape. Nike CEO Mark Parker calls sustainability the "defining issue for our generation." See how companies are also responding to needs of society in the Feeding America Along the Supply Chain box.

A concept related to sustainability is **resilience**, the ability to bounce back, change, or adapt in response to a disaster, failure, or disruption. Globalization has increased the risk of disruptions in operations and supply chain activities, but it has also provided more flexibility in responding to disruptions. While current prospects for expanding global trade are mixed, given emerging protectionists views on trade and a resulting increase in tariffs and trade barriers,

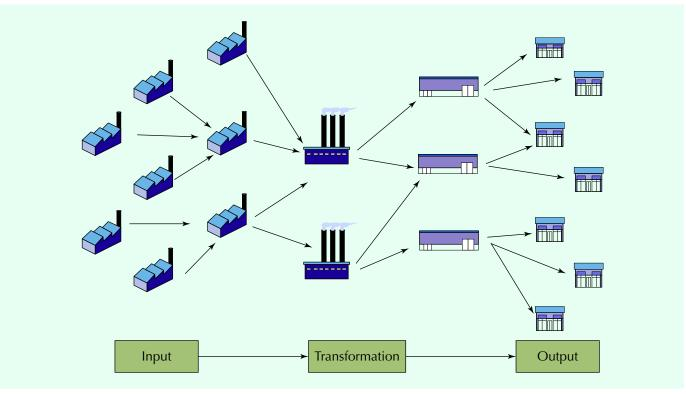


FIGURE 1.5 Supply Chain Management

#### Along the Supply Chain

#### **Feeding America**

Each year, the Feeding America network helps provide food to more than 46 million people facing hunger in the United States, including 12 million children and 5.4 million seniors. Through 61,000 food pantries, 200 food banks, and innumerable community meal programs, the Feeding America network provides more than 4.2 billion meals to individuals and families in need. The nonprofit accomplishes its goals by working closely with manufacturers, retailers, communities, and farmers across the nation. The logistics of collecting, sorting, and distributing donated food (with limited shelf life) to a widespread base of needy customers is challenging. To respond to this challenge, Feeding America has created several online connection tools to match donors and recipients, such as Produce MatchMakers and Online Marketplace (funded by Google), and has partnered with the Food Waste Reduction Alliance to divert 3.3 billion pounds of food headed to landfills to more than 4 billion meals for people in need. Feeding America has further partnered with organizations and government programs such as Kids Café and Summer Food Service Programs, School Backpack programs, the Rural Child Hunger Capacity Institute, and the Child Hunger Corps to distribute food to children in need. A peerto-peer benchmarking report prepared by a store chain spurred a 14% increase in retail donations over the previous year.

Feeding America also provides monetary grants to local food pantries to support storing and distributing food, processing applicants, and educating recipients on how to prepare and serve the food in healthy ways. The group seeks to build the capacity of food banks to prepare for and respond to natural disasters and to aid in stabilizing communities post-disaster. For example, over 100 million pounds of food, water, and supplies were delivered



through Feeding America's network of warehouses, food banks, and soup kitchens to areas devastated by Hurricanes Irma, Harvey, and Maria. Prior to hurricane season, Feeding America prepositions supplies and readies their disaster-relief partners and volunteers for quick response. During recovery, Feeding America was there, too, to feed and assist families rebuilding their lives. Feeding America operates a high-volume, sophisticated food distribution network through its food banks with advanced technology and food distribution software from eSoftware Professionals. Even so, donor and recipient operations are staffed by more than 2 million volunteers in communities across the nation.

Feeding America excels on both the supply and demand sides—exploring new food sourcing models and finding innovative ways to distribute the food where and when it is needed. The organization works with professional staff, volunteers, corporations,